Primary Isolation Valves

Integrally forged, one piece slimline Monoflange double block and bleed assemblies for primary isolation of pressure take-offs, where the valve is mounted directly to the vessel or process pipe

General Application

Suitable for double block and bleed applications including pressure and flow measurement, sampling and chemical injection service. Instruments may be mounted directly to the valve outlet or remotely with gauge lines/impulse pipe work.

TECHNICAL DATA

Materials

CS, 316 SS, Duplex, other exotic materials

Seats:

Metal

Connections

Inlet:

ANSI flanged 1/2" to 2" API flanged to $2^{1/16}$ "

Outlet:

Threaded 1/2" NPT

Presuure (max):

10000 psig (690 barg)

Temperature (max):

1000°F (538°C)





Features

- One-piece ultra-slim forged body combines a compact design with strength and reduced potential leak paths compared to conventional designs.
- Flanged inlet connections available in a choice of sizes and ratings to suit each application.
- Outside screw and yoke (OS&Y) needle type globe valve with investment cast yoke and bolted bonnet provide high mechanical strength and reliability on primary isolation service.
- Heavy duty needle type globe valve ensuring bubble-tight shut-off on isolation or venting service.
- Gauge adaptors allow flexible positioning of gauges and instruments with a choice of designs available (optional).
- Firesafe design to meet API 607, BS6755 Part 2 (optional).



Primary Isolation Valves

Product Overview

Monoflange HD33M

The HD33M features two 0.2" (5 mm) bore independently operable 'HD' globe style needle valves for isolation service with an intermediate 'HD' globe style needle valve for venting service.

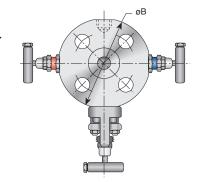
Monoflange HD33MK

The HD33MK features a 0.2" (5 mm) bore outside screw and yoke bolted bonnet (OS&Y) valve for first isolation service with 0.2" (5 mm) bore 'HD' globe style needle valves for second isolation and intermediate venting services.

Standard pressure testing to BS EN 12266-1.

Standard material traceability to EN 10204 3.1 (body only).

Material thickness to ANSI B16.34.





Valve Body - Material Codes

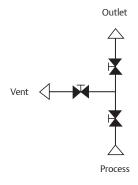
Description	С	L	S	D
Valve body	A105N	A350 LF2	A182 F316	A182 F51

NOTE:

Carbon steel valve bodies are zinc plated and passivated as standard.

HD33M and HD33MK Series Flanged x Threaded

			Dimensions, inches (mm)							
Size in	Rating lb	Α	- RF	A	- RTJ		В	lb	(kg)	
1/2	150	2.50	(63.50)	-	-	3.88	(98.55)	4.3	(2.0)	
1/2	300	2.50	(63.50)	2.66	(67.56)	3.88	(98.55)	4.3	(2.0)	
1/2	600	2.69	(68.35)	2.66	(67.56)	3.88	(98.55)	4.3	(2.0)	
1/2	900/1500	2.69	(68.35)	2.69	(68.35)	5.25	(133.35)	7.4	(3.4)	
1/2	2500	2.69	(68.35)	2.69	(68.35)	5.25	(133.35)	7.4	(3.4)	
3/4	150	2.50	(63.50)	-	-	3.88	(98.55)	4.3	(2.0)	
3/4	300	2.50	(63.50)	2.69	(68.35)	5.25	(133.35)	7.4	(3.4)	
3/4	600	2.69	(68.35)	2.69	(68.35)	5.25	(133.35)	7.4	(3.4)	
3/4	900/1500	2.69	(68.35)	2.69	(68.35)	5.25	(133.35)	7.4	(3.4)	
3/4	2500	2.88	(73.35)	2.88	(73.35)	6.25	(158.75)	12.1	(5.5)	
1	150	2.50	(63.50)	2.69	(68.35)	5.25	(133.35)	5.4	(2.4)	
1	300	2.50	(63.50)	2.69	(68.35)	5.25	(133.35)	7.4	(3.4)	
1	600	2.69	(68.35)	2.69	(68.35)	5.25	(133.35)	7.4	(3.4)	
1	900/1500	2.88	(73.35)	2.88	(73.35)	6.25	(158.75)	12.1	(5.5)	
1	2500	2.88	(73.35)	2.88	(73.35)	6.25	(158.75)	12.1	(5.5)	
11/2	150	2.50	(63.50)	2.69	(68.35)	5.00	(127.00)	7.0	(3.2)	
11/2	300	2.70	(68.52)	2.70	(68.52)	6.25	(158.75)	12.1	(5.5)	
1½	600	2.88	(73.35)	2.88	(73.35)	6.25	(158.75)	12.1	(5.5)	
1½	900/1500	2.88	(73.35)	2.88	(73.35)	7.00	(177.80)	17.3	(7.8)	
1½	2500	3.23	(82.15)	3.29	(83.72)	9.25	(235.00)	25.2	(11.4)	
2	150	2.70	(68.52)	2.88	(73.35)	6.25	(158.75)	12.1	(5.5)	
2	300	2.70	(68.52)	2.95	(74.92)	7.00	(177.80)	17.3	(7.8)	
2	600	2.88	(73.35)	2.95	(74.92)	7.00	(177.80)	17.3	(7.8)	
2	900/1500	3.23	(82.15)	3.29	(83.72)	9.25	(235.00)	25.2	(11.4)	
2	2500	3.23	(82.15)	3.29	(83.72)	9.25	(235.00)	25.2	(11.4)	



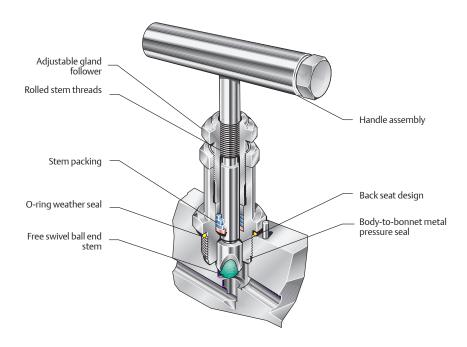


Primary Isolation Valves

'HD' Needle-Type Globe Valve

The HD needle-type globe valve has a rotating stem with a free-swivel ball-end seat for repetitive bubble-tight shut-off and rolled threads for low operating torque, located above the spindle packing and isolated from the process. The stem seal is either graphite or PTFE rings and a backseat design provides secondary stem sealing and prevents stem blowout. A body-to-bonnet metal pressure seal below the threads prevents corrosion and ensures the bonnet threads are in loaded compression for additional strength and an O-ring weather seal protects bonnet retention threads from harsh environments. An adjustable gland follower allows easy access to adjust the packing gland and the valve features a lockable T-bar handle with locking bolt to secure it firmly on the stem.

Pressure rating: up to 10000 psig (690 barg)
Temperature rating: -71°F to 1000°F (-57°C to +538°C)

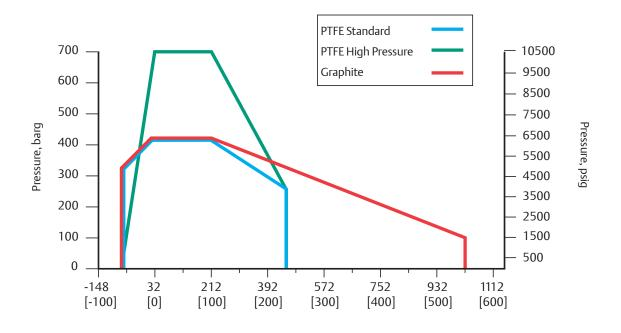




Primary Isolation Valves

Pressure and Temperature Ratings

'HD' Needle Type Globe Valve



Temperature, °F (°C)

'HD' Needle Type Globe Valve Components - Trim Codes

Item	Description	S	D
1	Gland follower	Austenitic SS	A276-31803
2	Stem	A479-316	A479-31803
3	Locknut	Austenitic SS	Austenitic SS
4	Stem packing	PTFE or graphite	PTFE or graphite
5	O-ring weather seal	Buna-N Nitrile	Buna-N Nitrile
6	Ball (stem tip)	316 SS	Ceramic
7	Bonnet locking pin	Austenitic SS	Austenitic SS
8	Handle assembly	Austenitic SS	Austenitic SS

Standard Trim Combinations

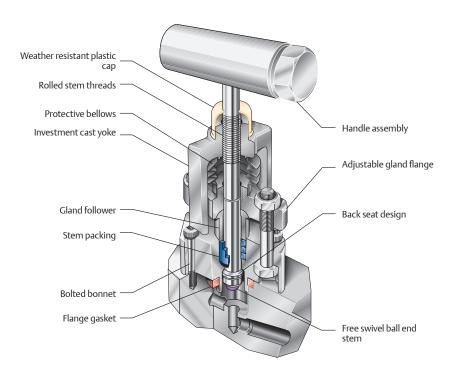
Body	Trim
С	S
L	S
S	S
D	S
D	D (optional)

Primary Isolation Valves

OS&Y Needle-Type Globe Valve

The OS&Y needle-type globe valve has a bolted bonnet for strength and reliability and a precision cast yoke which assures perfect stem alignment. The rotating stem has a free-swivel ball-end seat for repetitive bubble-tight shut-off and rolled threads to prevent galling that are completely isolated from the process with protective bellows that protect against atmospheric contamination. The stem seal is either graphite or PTFE rings and a backseat design provides secondary sealing and prevents blowout. A flange gasket ring ensures a bubble-tight body-to bonnet seal and an adjustable gland flange/follower allows easy access to adjust the packing gland. A weather-resistant plastic bonnet cap prevents stem lubricant contamination and the valve features a T-bar handle.

Pressure rating: up to 6000 psig (414 barg)
Temperature rating: -71°F to 1000°F (-57°C to +538°C)

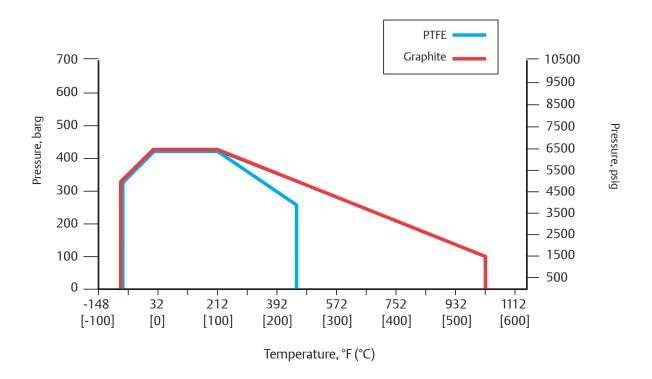




Primary Isolation Valves

Pressure and Temperature Ratings

OS&Y Needle Type Globe Valve



'OS&Y' Needle Type Globe Valve Components - Trim Codes

Item	Description	S	D
1	Cap	Plastic	Plastic
2	Stem	A479-316	A479-31803
3	Protective bellows	Polyurethane	Polyurethane
4	Yoke	A351-CF8M	A890-4A
5	Gland follower	B783-SS-316-N2-33	A276-31803
6	Stem packing	PTFE or graphite	PTFE or graphite
7	Body/bonnet - bolts	ASTM A453	ASTM A453
8	Flange gasket	Graphite	Graphite
9	Ball (stem tip)	316 SS	Ceramic
10	Gland flange - bolts	Austenitic SS	Austenitic SS
11	Handle assembly	Austenitic SS	Austenitic SS
12	Gland flange	A351 CF8M	A351 CF8M

Primary Isolation Valves

Selection Guide

HD33M	V	S	S	061L

	BASIC SERIES	NEEDLE VALVE PACKING		BODY MATERIAL		TRIM MATERIAL	INLET CONNECTION		CTION			
	Nonoflange double ock and bleed valves											
HD33M	Monoflange with HD type needle valve	V PTFE	c	A105N	S	316 SS	04	1/2"	1	RF	Α	150 lb (ANSI B16.5)
HD33MK	Monoflange with OS&Y bolted bonnet/HD needle valve	H Graphite	L	A350 LF2	D	Duplex UNS S31803	06	3/4"	3	RTJ	J	300 lb (ANSI B16.5)
			s	A182 F316			08	1"	4	BX	K	600 lb (ANSI B16.5)
			D	A182 F51			12	11/2"	5	RX	Т	900 lb (ANSI B16.5)
							16	2"	9	FF	L	1500 lb (ANSI B16.5)
					_		17	113/16"			М	2500 lb (ANSI B16.5)
						andard trim mbinations	18	21/16"			N	5000 lb (API 6A)
						L and S Body = S Trim, body = S Trim	24	3"			Р	10000 lb (API 6A)
					(op	otion: D Trim)					V	3000 lb (API 6A)

047B SG

OUTLET CONNECTION [1]						OPTIONS			
04	1/2"	2 7	Male Female	B D	NPT Socket weld (XXS)	ICV IQ()	Integral check valve (injection) Integral quill (required length)		
				E	BSPP (G ^{1/2} ")	AT	Anti-tamper (HD type only)		
						SG	NACE MR0175 latest revision		
						LAT	Lockable tamper-proof bonnet (HD type)		
						PD	Padlock for - LAT		
						PO	Plugged outlet		
						SS	Full 316 SS trim		
						СВ	Ceramic ball tip		
						ST	Stellite ball tip		

NOTE

1. For other connection sizes, consult factory.

